# Käfe

### Dial Thickness Gauge K 200

# Spare Dial Gauge for K 200 - K 400

The Dial Thickness Gauge K 200 possesses a lifting device and thus the contact force is independent of the user.

For the model K 200 in standard version the contact force is 1.8 N. Specials with increased or reduced contact force are available on request with values listed in the table below the illustration.

Dial Thickness Gauge	K 200
Reading	0.1 mm
Range	30 mm
Range per revolution	10 mm
Bezel-Ø	58 mm
Depth of jaw	200 mm
Accuracy according to	manufacturing standard 0.0100.9.0004,
	hysteresis fu however not checked
Standard contact point	form c
Optional contact points	forms a, b, d or e

The Spare Dial Gauges for models K 200, K 300 and K 400 are of the same design. They will be supplied just like all the other Spare Dial Gauges without contact point but with the extension 3.2236.

For a surcharge we will supply the Spare Dial Gauge for K 200 - K 400 with the upper contact point form a, b, c, d or e.

Spare Dial Gauge for K	200 – K 400
Reading	0.1 mm
Range	30 mm
Range per revolution	10 mm
Bezel-Ø	58 mm
Stem-Ø	8 h 6
Accuracy according to	manufacturing standard 0.0100.9.0004,
	hysteresis fu however not checked
Standard contact point	without
Optional contact points	forms a, b, c, d or e



Table of Contact Force				
Standard Force	Reduced Force	Increased Force		
0.5 N	_	1.2 N		
1.8 N	0.9 N	2.5 N		
1.8 N	0.9 N	2.5 N		
1.8 N	0.9 N	2.5 N		
	0.5 N 1.8 N 1.8 N	0.5 N — 1.8 N 0.9 N 1.8 N 0.9 N	0.5 N — 1.2 N   1.8 N 0.9 N 2.5 N   1.8 N 0.9 N 2.5 N	

Variants with push-on rod and additional weights on request.



#### **Contact Points**

#### for Dial Thickness Gauges with large frame depth

Dial Thickness Gauges are used for measuring the thickness of a very wide range of materials such as leather, paperboard, paper, felt, rubber, glass, sheet, metal, films, plywood and plastics. The shape of the contact points should be adapted to the material being measured.

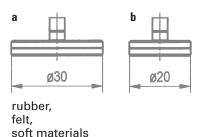
We normally supply all our Dial Thickness Gauges with contact points to form c as standard, unless otherwise stated in this catalogue. Gauges can be supplied with other forms of contact points (a, b, d or e) at no extra cost. Should you require non standard

contact points, please state on your order the type of contact points we must supply (for example: Dial Thickness Gauge J 50 with contact points form a).

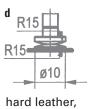
Special flat contact points up to diameter of 56 mm are available at additional cost. These include contact points with precise contact area, for example  $\emptyset$  of 11.3 m to give 1 cm<sup>2</sup> of contact area.

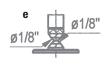
A new attachment, 3.2272, with a female thread M 2.5 is available for Dial Thickness Gauges models K and J 50 - 300. This attachment enables the use of profiled contact points shown on the catalogue pages 87 and 88.











hard leather, plywood, fibrous plates

sheets, hard materials

